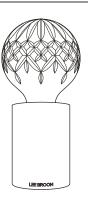
# LEE BROOM

## CRYSTAL BULB TABLE LAMP

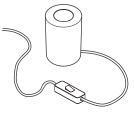
## US: CB0136 / CB0137



## CONTENTS



I x Crystal Bulb & 2W LED Bulb



I x Crystal Bulb Base

## ATTENTION! BEFORE YOU START

For safety please read these instructions carefully before you commence install and retain them for future reference.

- Ensure mains power supply is disconnected prior to installation.
- Install according to latest NEC wiring regulations.
- This product is for interior use only and should be installed in a dry environment only.
- Bulb is supplied.
- When switched on the Crystal Bulb may become hot.

## TECHNICAL

110-130V ~ 60Hz; E26 MAX 2W LED



For more information, please contact:

US & Canada Inquiries: +1 212 804 8477 - sales@leebroom.com UK & Global Inquiries: +44 207 820 0742 - info@leebroom.com

- BULB REPLACEMENT
- Visit www.leebroom.com to purchase replacement 2W LED bulb.
- DO NOT use with a halogen bulb.
- Maximum wattage E26 2W LED, 110-130V.
- Ensure Crystal Bulb is switched off & cooled down before handling.

## RECYCLING ELECTRICAL PRODUCTS

Lee Broom encourages all customers to notice this symbol and avoid putting any waste electrical goods in domestic waste bins or containers. Please ensure waste electrical goods are disposed of at a suitable facility.

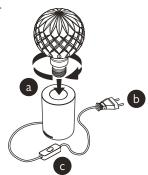
#### CARE AND CLEANING

- Only clean when Crystal Bulb is switched off.
- Please allow a suitable cooling period before cleaning.
- Only use a non-abrasive, soft, dry cloth when cleaning Crystal Bulb.

## DISCONNECT MAINS POWER SUPPLY BEFORE INSTALLATION.

#### ASSEMBLY

- a. Screw the Crystal Bulb unit into the table lamp base.
- b. Connect the plug into mains socket and switch on mains supply.
- c. Use the inline switch to control the on and off power to the Crystal Bulb Table Lamp.



## BULB REPLACEMENT

- i. Unscrew the Crystal Bulb unit from the table lamp base.
- ii. Unscrew the 2W LED bulb from the Crystal Bulb globe.
- iii. Screw new 2W LED bulb into the Crystal Bulb globe.
- iv. Screw the Crystal Bulb unit back into the table lamp holder.

