# NIVÉL PENDANT

### DESCRIPTION

Redefining the future in pendant illumination, Nivél's pure and elegant silhouette features a colorful pallet of spun shade forms combined with an articulating flat panel LED light engine that pivots gracefully on axis to focus light downward or as a wall wash to provide seamless light control for any space. Nivél pendant can be suspended individually or in large multi-light clusters powered by a single hardwired canopy allowing the user to reposition the lights to any desired height, span and directionality. Available in 2 sizes: 15"(38cm) and 22" (56cm) and 6 powder coated finishes in matte white, Terracotta, Forest Green, Slate Blue, Espresso and textured black with choice of black or white fabric cord and ceiling canopy.

#### FIXTURE TYPE Pendant

Pendant

### LIGHT SOURCE

LED Flat-Panel

#### LIGHT CONTROL

Hard wired (Triac transformer) full-range dim ELV dimmer recommeded

FEATURES


45° shade tilt in two directions


#### SPECIFICATIONS

Voltage : 120-240V 50/60Hz Power Consumption : 10.5W Color Temperature : 2700K Luminosity : 800 Lumens Luminaire efficacy : 76 Lumens/Watt Color Rendition Index: 90 CRI Title 20 compliant 50k hour lifespan Cable length: 10' (305cm)

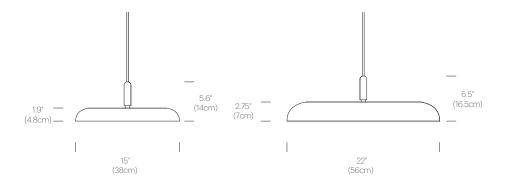
#### CERTIFICATIONS







DIMENSIONS NIVÉL PENDANT



#### PACKAGING WEIGHT AND DIMENSIONS

Nivél Pendant 15	7LBS	17" X 17" X 5"
	3KG	43cm X 43cm X 12cm
Nivél Pendant 22	11LBS	24" X 24" X 6"
	5KG	60cm X 60cm X 15cm

#### NOTES

Custom requests can be considered on volume orders





# NIVÉL FLUSH

#### DESCRIPTION

Nivél's pure and elegant silhouette features a colorful pallet of spun shade forms combined with a flat panel LED light engine. Nivél flush can be mounted in both ceiling and wall situations Available in 2 sizes: 15"(38cm) and 22" (56cm) and 6 powder coated finishes in matte white, Terracotta, Forest Green, Slate Blue, Espresso and textured black paired with a white canopy assembly.

#### FIXTURE TYPE

Wall/Ceiling

LIGHT SOURCE LED Flat-Panel

#### LIGHT CONTROL

Hard wired (Triac transformer) ELV dimmer recommeded

#### FEATURES

Full-range dim

#### SPECIFICATIONS

Voltage : 120-240V 50/60Hz Power Consumption : 10.5W Color Temperature : 2700K Luminosity : 800 Lumens Luminaire efficacy : 76 Lumens/Watt Color Rendition Index: 90 CRI Title 20 compliant 50k hour lifespan

#### CERTIFICATIONS



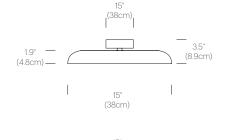


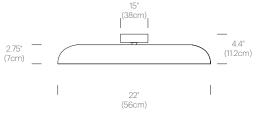
## FINISHES





DIMENSIONS NIVÉL PENDANT





#### PACKAGING WEIGHT AND DIMENSIONS

Nivél Flush 15	7LBS	17" X 17" X 5"
	3KG	43cm X 43cm X 12cm
Nivél Flush 22	11LBS	24" X 24" X 6"
	5KG	60cm X 60cm X 15cm

#### NOTES

Custom requests can be considered on volume orders

